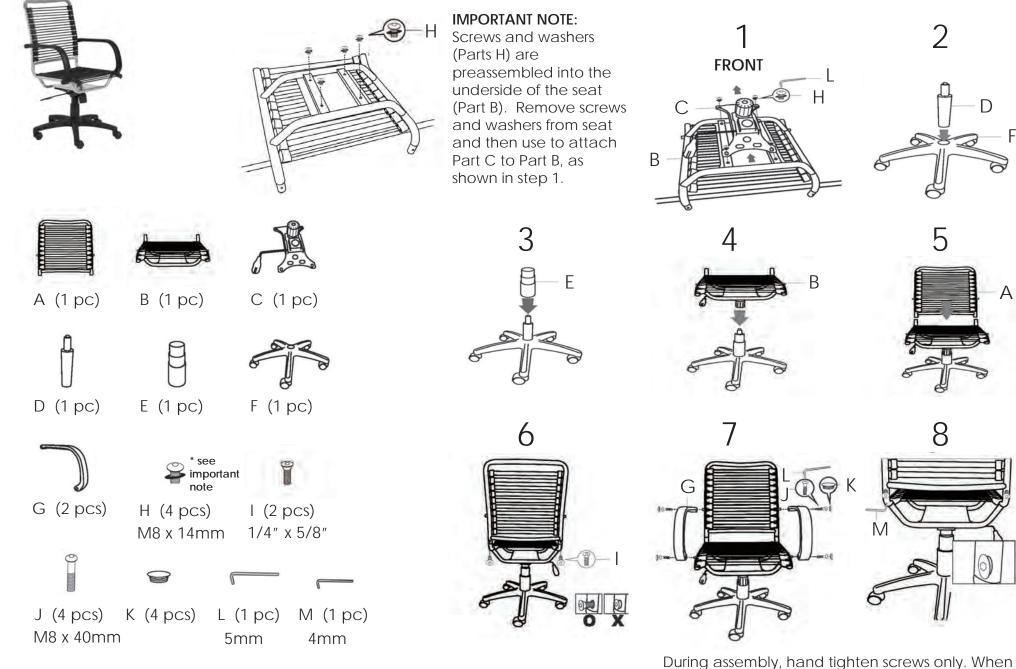
Assembly Instructions BUNGIE High Back Office Chair

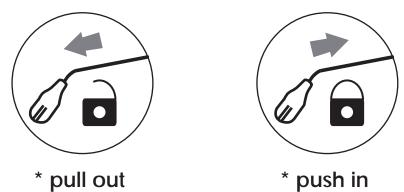
PLEASE NOTE: Check that you have received all components and hardware before assembling. If you are missing any parts, contact your retailer.



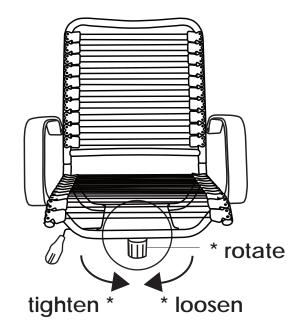
buring assembly, hand tighten screws only. When the screws are in place, tighten completely.

PLEASE NOTE: Check that you have received all components and hardware before assembling. If you are missing any parts, contact your retailer.

2. Chair tilt and lock



3. To loosen or tighten chair tilt



During assembly, hand tighten screws only. When the screws are in place, tighten completely.

1. To adjust chair height

