Assembly Instructions Sunny Office Chair

PLEASE NOTE: Check that you have received all components and hardware before assembling. If you are missing any parts, contact your retailer.

Α

С

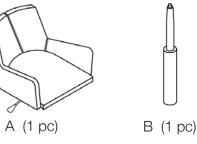
В

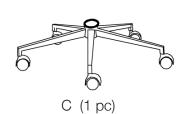
2.

В

С







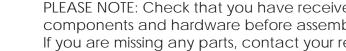
1.

3.

During assembly, hand tighten screws only. When the screws are in place, tighten completely.

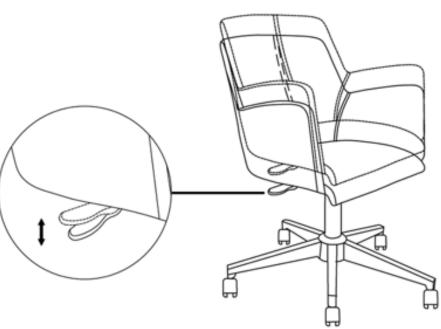
During assembly, hand tighten screws only. When the screws are in place, tighten completely.

PLEASE NOTE: Check that you have received all components and hardware before assembling. If you are missing any parts, contact your retailer.









Function Description