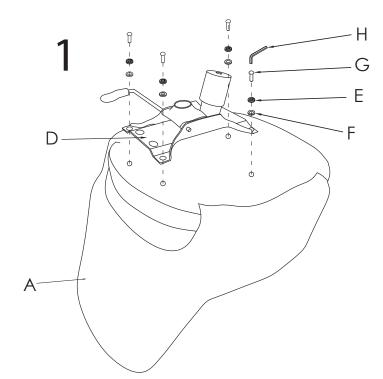
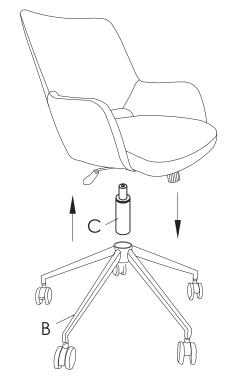
Assembly Instructions DESI Office Chair with Tilt

PLEASE NOTE: Check that you have received all components and hardware before assembling. If you are missing any parts, contact your retailer.

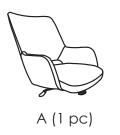




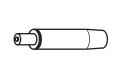


During assembly, hand tighten screws only. When

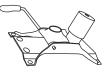
the screws are in place, tighten completely.







G (4 pcs)



B (1 pc)

C (1 pc)

D (1 pc)









F (4 pcs)

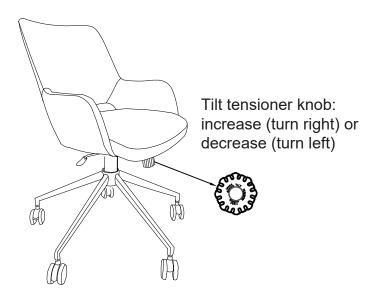
M6-1 x 20mm

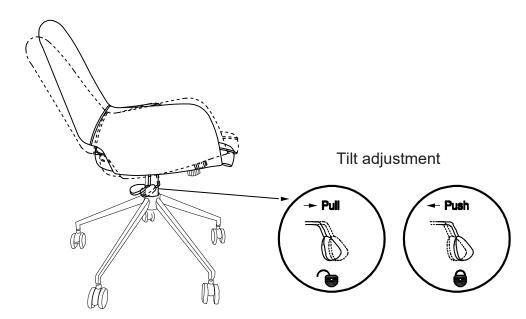
H (1 pc)

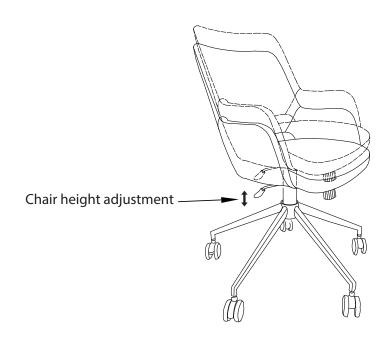


Function Description

PLEASE NOTE: Check that you have received all components and hardware before assembling. If you are missing any parts, contact your retailer.







During assembly, hand tighten screws only. When the screws are in place, tighten completely.